Opening a Bakery

Your Starter Guide

This tool can be used to navigate through various requirements of opening a business. This is only a guide. It is the responsibility of the business owner to ensure they are compliant with all legislative and legal requirements.

Table of Contents

pering a bakery	
Your Starter Guide	
Create Your Business	
Plan Your Location	
Apply for Your Building Permit	
Begin Construction	6
Apply for a Business Licence	
Prepare to Open	3
Open Your Doors	
Staying Open	10
Your Small Business Phonebook	1
Business Advisor, Small Business Centre	1′
Zoning Coordinator	11
Building Department Permits & Inspections	1′
Fire Prevention Office Windsor Fire Department	1/2/1/2/1/2/1/2/1/2/1/2/1/2/1/2/1/2/1/2
Business Licences	1′
Windsor Essex County Health Unit	1°
Sidewalk Cafe Contact	1
Grease Interceptor Contact	12

Create Your Business

Create a plan for the type of bakery you will open. The Small Business Centre can help you write your plan. Book a meeting with the Small Business Centre team today.

Determine your legal structure. Starting a new business means choosing a legal structure that will suit your business needs. The Small Business Centre can help you determine what structure is right for you. Book a meeting with the Small Business Centre team today.

Register your business name. Once you have determined the right business structure for you, visit Service Ontario online or in person to register your business name and obtain your Master Business Licence. TIP: Register online at Service Ontario to beat the lines.

Identify early what permits and licences you require. <u>BizPaL helps entrepreneurs generate a personalized list of the business permits and licences</u> they need, for all levels of government, to start up or grow their business.

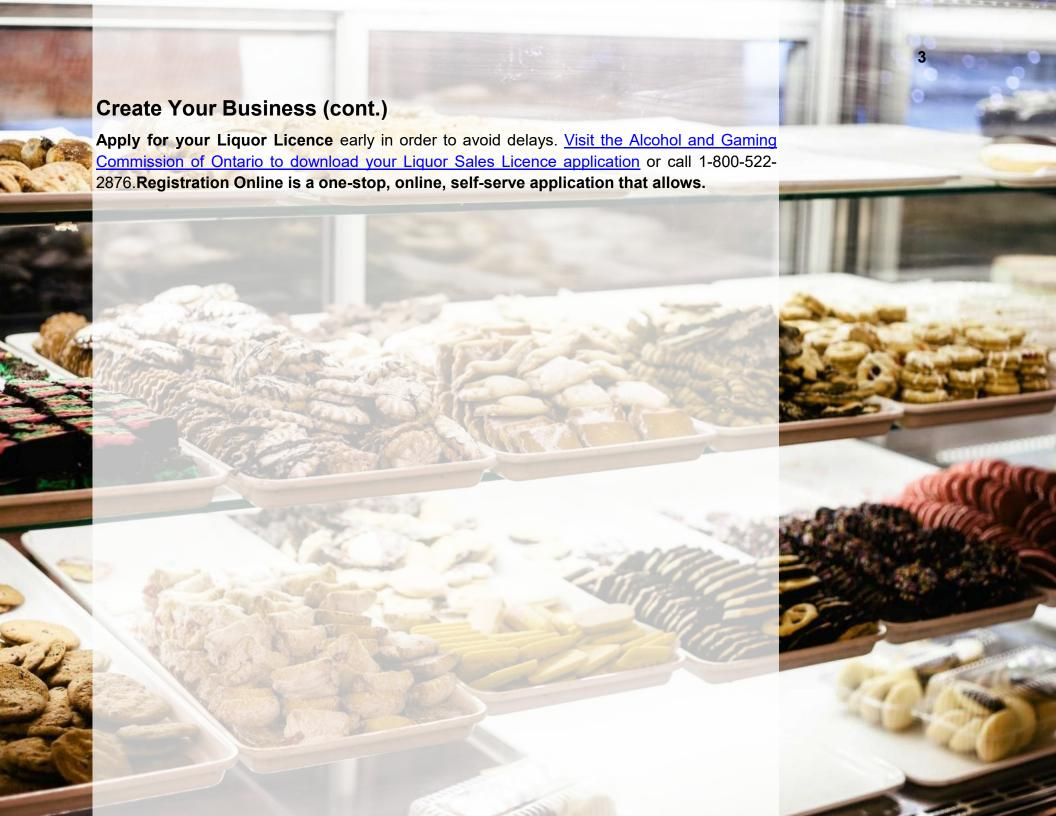
Apply for a Business Number. The Canada Revenue Agency's Business Registration Online is a one-stop, online, self-serve application that allows you to register for a Business Number, as well as four program accounts: Corporation income tax, GST/HST, and payroll.

Research the insurance you will need, such as employment insurance, worker's compensation, etc. Some are required for permits and licenses. TIP: The Canadian Business Network outlines many insurance types.

Become familiar with provincial and municipal laws governing food safety and tobacco. Review the City of Windsor Smoking By-Law for more information. All food premises in the City of Windsor must notify the Windsor-Essex County Health Unit of their intention to operate. Once notified, a Public Health Inspector (PHI) from the Health Unit will review the food premises regulation with the operator before and during opening. A pre-opening inspection must be arranged with the PHI prior to opening.

Be sure to comply with all applicable wage laws. <u>Visit the Canada Business Network to learn more about wage laws.</u>





Plan Your Location

Find a location zoned for your business. The City of Windsor's zoning Coordinators can help you find a location zoned for your business. Call (519) 255-6543 to book a free consultation. TIP - Taking over a space that was previously a bakery can save time and construction costs, but only if the bakery had passed inspections and was in compliance with existing regulations.

There are different processes for heritage properties. Consult a Heritage Coordinator to learn more about the different processes for heritage properties (519) 255-6543 or email planningdept@citywindsor.ca.

Thinking of locating in a Business Improvement Area? Some Windsor Business Improvement Areas have programs like facade improvement and broken window programs that you may be able to access.

You may wish to have a licensed professional **review your plan** before any construction. **TIP** - Cosmetic changes can add time and paperwork, so consider the impact of each change on your timeline. Be sure to check your kitchen's grease interceptor, or plan to install one. All commercial kitchens must capture grease from sinks, woks, floor drains, and other fixtures to prevent clogged pipes and sewer backups. For more information, consult the online City of Windsor Proper Disposal of Restaurant Grease brochure.

Sign your lease. Before signing your lease, speak with the City of Windsor Zoning coordinator.

To learn what Building, Fire and Public Health inspectors often look for check out the City of Windsor Consolidated Inspector's Checklist. Health violations are sometimes identified after you open your business. Pay attention now to avoid costly changes after you are open. Contact the Windsor-Essex County Health Unit early to have them review your building plans.

The City of Windsor offers financial incentives for building improvements that increase your assessed value. Speak with the Planning Division to learn more at (519) 255-6543.

Do you plan to have a patio? Contact the Windsor Essex Health Unit to learn about tobacco regulations for patios at (519) 258-2146 ext. 3100.



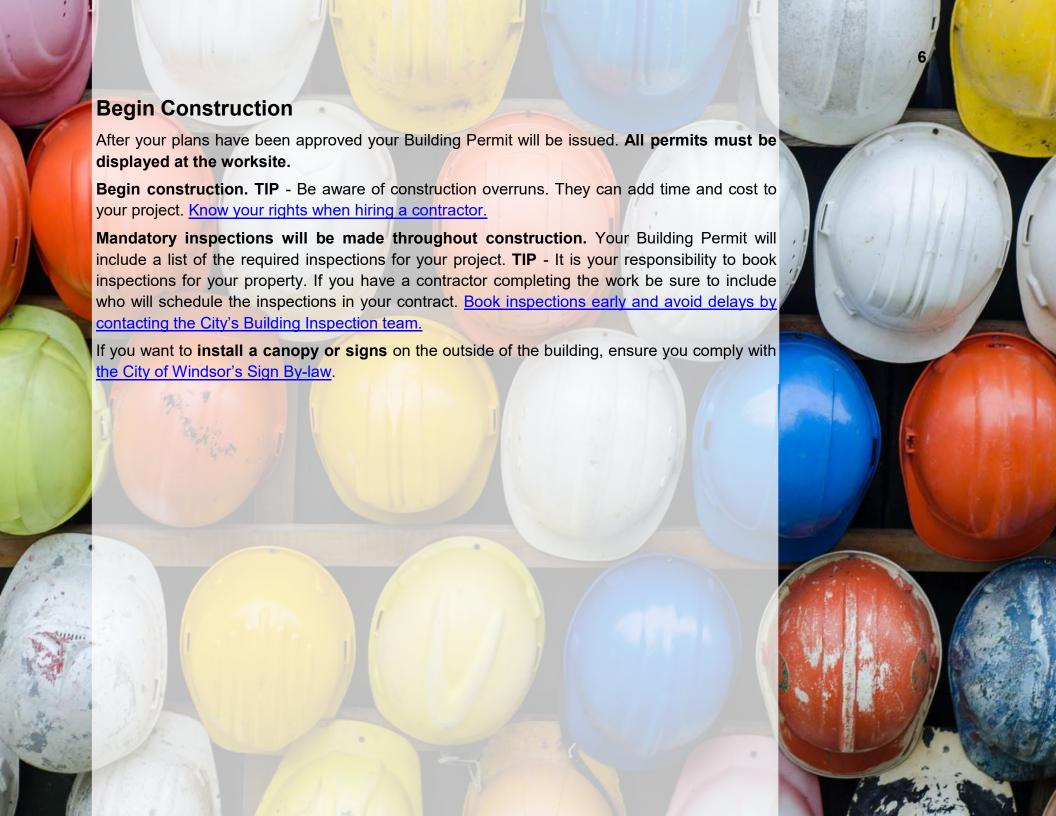
Apply for Your Building Permit

The type of bakery you plan to open, as well as the type of food you will serve can affect your construction requirements, such as the number of hand wash sinks, food preparation surfaces, etc. The Windsor-Essex County Health Unit can help you determine your construction needs.

Cooking on stoves or with gas ovens requires a range hood and fire suppression system. If you are unsure of stove or oven requirements, consult a Fire Inspector. TIP – Know the utility requirements for your property (gas, electric, water, sewer) and consider the potential costs.

<u>Submit your building permit application</u> in person (2nd Floor, 350 City Hall). The permit application requires information about the construction project, so be sure to include all relevant information. <u>To better understand building permit submission requirements, consult the City of Windsor.</u>

Monitor the status of your application on the City' Services System.



Apply for a Business Licence

Make sure that all permits related to your property are closed. Access the City's E-Services System online or contact the Building Division at (519) 255-6267 for more help.

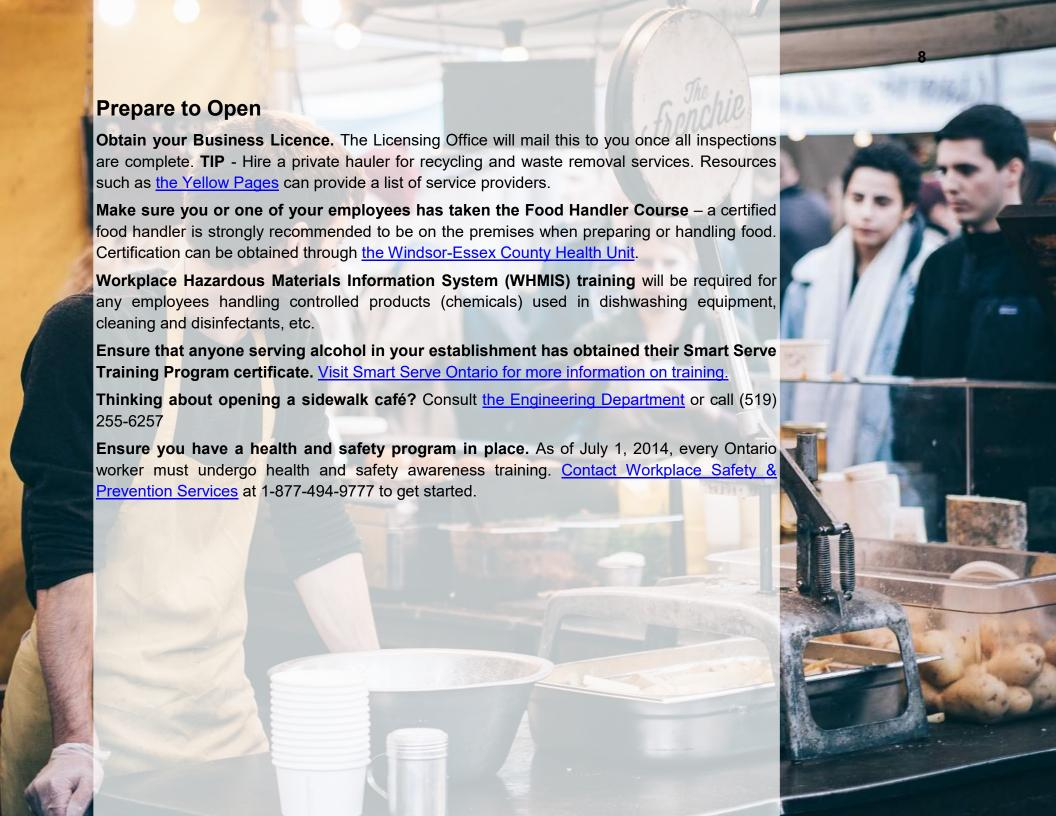
When completing your Business Licence application, don't forget to bring:

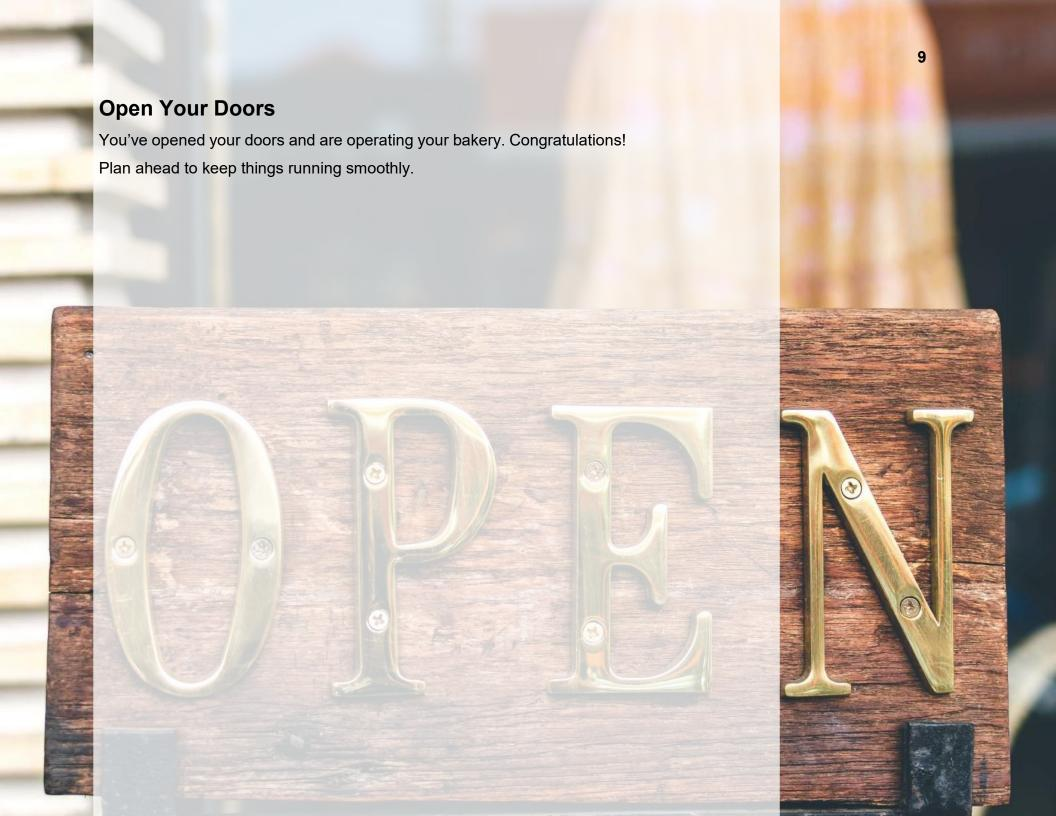
- Two pieces of government-issued identification including one photo I.D. (one of the forms must show proof of entitlement to work in Canada i.e. birth certificate, passport, working papers).
- A copy of your lease or property ownership confirmation
- Master Business Licence or Articles of Incorporation
- Site Plan (if you are planning to request a liquor licence for an outside patio)

TIP - A Business Licence Application is valid for 60 days. Make sure that you plan to open within 60 days of your application date as licence fees are non-refundable once an application has expired.

Business Licences for bakeries must be renewed every year on February 28th.







Staying Open

Post all required permits and signs, such as your Windsor-Essex County Health Unit's Safe Food Counts star rating sign, No Smoking signs, municipal business licence, etc. Check federal, provincial and local requirements.

TIP: Remember, your food safety inspection results will be posted online on the Safe Food Counts website.

Mark your calendar. Schedule equipment maintenance and set reminders to renew your licences and certifications.

Avoid violations and be ready for inspections. Violations put employees and customers at risk, and cost you time and money.

Be ready for inspections. Random inspections can take place any time throughout the year.

Show prices and print your business name and address on receipts.

Work with your accountant to prepare your income tax return. <u>Visit the Canada Revenue</u> <u>Agency to learn more about how to prepare your income tax return.</u>

If you own your space - be prepared to pay **property taxes**. Installment due dates are noted on your tax bill. Contact the City of Windsor Tax Division to learn more about property taxes.

Avoid sewer backups by properly maintaining your grease interceptor or take advantage of the Downspout Disconnection Program.

Thinking of making changes to your space? A new building permit will be required when making further changes. Contact the Building Division to learn more about making changes to your space at (519) 255-6267.

Your Small Business Phonebook

Business Advisor, Small Business Centre

Send an email to the Small Business Centre: info@windsoressexsmallbusiness.com

Call the Small Business Centre: (519) 253-6900 ex. 2231

Zoning Coordinator

Send an email to the City of Windsor Zoning Coordinator: planningdept@citywindsor.ca

Call the Zoning Coordinator: (519) 255-6543

Building Department Permits & Inspections

Send an email to the City of Windsor Building Department Permits and Inspections: buildingdept@citywindsor.ca

Call the Building Department Permits & Inspections: (519) 255-6267

Fire Prevention Office Windsor Fire Department

Send an email to the City of Windsor Fire Prevention Office: wfd@citywindsor.ca

Call the Fire Prevention Office: (519) 253-6573

Business Licences

Send an email to the City of Windsor Licensing Division: licenses@citywindsor.ca

Call the Licensing Division: (519) 255-6200

Windsor Essex County Health Unit

Send an email to the Windsor Essex County Health Unit: crd@wechu.org

Call the Windsor Essex County Health Unit: (519) 258-2146 ex.1424

Sidewalk Cafe Contact

<u>Send an email to the City of Windsor Engineering Department: engineeringdept@citywindsor.ca</u> (519) 255-6257

Grease Interceptor Contact

Send an email to the City of Windsor Engineering Department: engineeringdept@citywindsor.ca Call the Engineering Department: (519) 253-7214

